

ECONOMIC SIGNIFICANCE OF RECREATIONAL BOATING IN

OHIO

nmma.org



TOTAL ANNUAL **ECONOMIC IMPACT**OF RECREATIONAL BOATING:

\$343.5 MILLION

CONGRESSIONAL DISTRICT 5

Number of Recreational Boats*

33,703

Recreational Boating Industry Businesses

26

Total Jobs

2,718

Annual Recreational Boating-Related Spending

\$145.5 MILLION

RECREATIONAL BOATS IN OH-5

TOTAL BOATS*	33,703
REGISTERED BOATS	33,703
Power boats	27,327
PWCs	5,453
Sailboats	901
Other Boats	22
HOUSEHOLDS PER BOAT	8.5









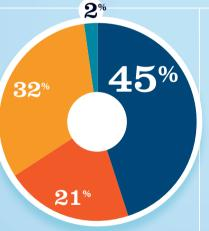


* Total boats are registered boats as reported by states to the USCG.

RECREATIONAL BOATING **CREATES JOBS IN OH-5**

TOTAL BOATING JOBS	108
Boat Building	-
Motor / Engine Mfgr.	2
Accessory / Supplies Mfgr.	34
Dealers / Wholesalers	23
Boat Services	49





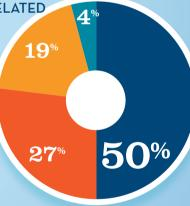
- BOAT BUILDING † MOTOR/ENG, MFGR.
- ACC./SUPPLIES MFGR.
- DLRS/WHOLESALERS BOAT SERVICES

† 0%

RECREATIONAL BOATING-RELA	TED
BUSINESSES IN OH-5	

TOTAL BUSINESSES	26
Boat Building	-
Motor / Engine Mfgr.	1
Accessory / Supplies Mfgr.	5
Dealers / Wholesalers	7
Boat Services	13





- BOAT BUILDING †
- DLRS/WHOLESALERS
- MOTOR/ENG. MFGR.
- BOAT SERVICES

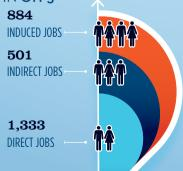
† 0%

- ACC./SUPPLIES MFGR.

ESTIMATED JOBS IMPACT OF RECREATIONAL BOATING-RELATED SPENDING IN OH-5

> 2,718
\$112.4
\$45.7
\$28.0
\$38.7





RECREATIONAL BOATING **INDUSTRY SALES IN OH-5**

	_
	MILLIONS
Boat Building	\$0.0
Motor / Engine Mfgr.	\$1.2
Accessory / Supplies Mfgr.	\$7.2
TOTAL MFGR. SALES	\$8.4
Dealers / Wholesalers	\$14.0
Boat Services	\$7.5
TOTAL RETAIL & SERVICES SALES	\$21.5
BOAT BUILDING DLRS/WHO	DLESALERS

- MOTOR/ENG. MFGR.
- ACC./SUPPLIES MFGR.
- BOAT SERVICES

